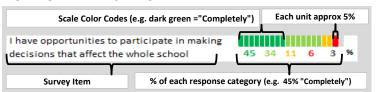
NEW FIELD

MY VOICE, MY SCHOOL Parent/Guardian Survey 2014 Report

HOW TO READ THIS REPORT



MEASURE SCORES

- Scores are calculated by aggregating the response items in that measure, giving more weight to those reponse items that are harder to agree with.
- · Because schools are compared to other schools in the district, performance may be labeled "weak" despite having a majority of positive responses to individual items.

80-100 VERY STRONG STRONG NEUTRAL WFAK 0-19 VERY WEAK

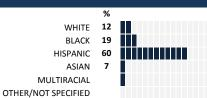
SCORE SCALE

RESPONSE RATE

My School's Response Rate > 75%

- Results not reported for schools with a response rate less than 30%.
- Results not reported for subgroups of less than 10; however, subgroup responses are included in school's aggregate ("All") results.
- · Response rate estimated by dividing the school's April 2014 enrollment by total number of children parents report having at the school.

SURVEYED PARENT RACE



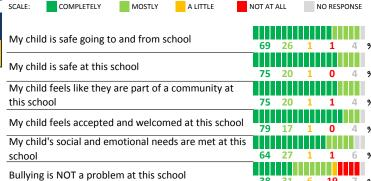
SCHOOL RECOMMENDATION

My School's Average Score

9.4

SCHOOL SAFETY

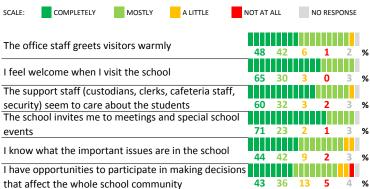
How much do you agree with the following statements about your child's school?



SCHOOL COMMUNITY

My School's Score	52	NEUTRAL
-------------------	----	---------

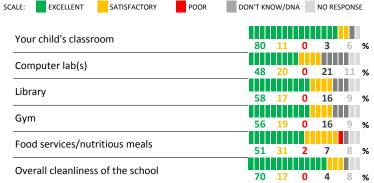
How much do you agree with the following statements about your child's school?





My School's Score	89	VERY STRONG
-------------------	----	-------------

How would you rate the quality of the following facilities at your school?



PARENT-TEACHER PARTNERSHIP

My School's Score	94	VERY STRONG					

How much do you agree with the following statements about your child's							
teacher?							
SCALE: COMPLETELY MOSTLY A LITTLE	NOT AT	ALL	N	IO RESPO	ONSE		
The teach or/a) reconsists was							
The teacher(s) respects me	91	8	0	0	1	%	
The teacher(s) does his or her best to help my child							
learn	90	8	0	0	1	%	
The teacher(s) always has my child's best interest in							
mind	90	8	0	0	2	%	
I am comfortable sharing my concerns with this			Ш				
teacher(s)	86	11	1	0	1	%	
My child can learn a lot from this teacher(s)			Ш			'	
		7	0	0	3	%	
My child will be more successful as an adult because							
of this teacher(s)	84	12	1	0	3	%	
The teacher(s) let me know what they are working			Ш				
on in class	82	14	2	0	2	%	
The teacher(s) contacts me personally to discuss my						_	
child (strengths, weaknesses)	76	18	2	1	2	%	
The teacher(s) provides suggestions for how to						-	
support my child in school	83	15	1	0	1	%	

ADDITIONAL ITEMS

How much do you agree with the following statements?

SCALE:	COMPLETELY	MOSTLY	A LITTLE		NOT AT AI	LL	NO RES	SPONS	E
I'm hapı	oy with my child	's summer lea	rning		53 3		3		
I feel lik	e grading praction	ces in this scho	ool are fa	air	66 2		1	5	
The chil	dren at this scho	ool respect the	school	staff	66 2	7 1	0	5	%
-l I ID	610304	Notwork	/ Notw	د باد ۲					

